

# Modular Cooking Range Line 900XP 2-Burner Gas Boiling Top, 10 kW

ITEM #		
MODEL #		
NAME #		
SIS #		
AIA #		



391001 (E9GCGD2C0M)

2-Burner (10 kW each) gas Boiling Top

# **Short Form Specification**

### Item No.

To be installed on open base installations, bridging supports or cantilever systems. High efficiency flower flame burners with continuous power regulation and optimized combustion. Flame failure device as standard on burners to protect against accidental extinguishing. Exterior panels of unit in stainless steel with Scotch Brite finish. Pan supports in heavy duty cast iron. Extra strength work top in heavy duty 2 mm stainless steel. Right-angled side edges to allow flush-fitting junction between units.

## Main Features

- Unit to be mounted on open base cupboards, bridging supports or cantilever systems.
- The two 10 kW high efficiency burners are available in 100 mm diameter with continuous power regulation from 2.2 kW to 10 kW.
- Gas appliance supplied for use with natural or LPG gas, conversion jets supplied as standard.
- Large sized pan support in cast iron (stainless steel as option) with long center fins to allow the use of the largest down to the smallest pans.
- Burners with optimized combustion.
- Flame failure device on each burner protects against gas leakage when accidental extinguishing of the flame occurs.
- Protected pilot light.
- The special design of the control knob system guarantees against water infiltration.
- IPX5 water protection.
- Control knobs provide smooth, continuous rotation from min to max power level.
- Suitable for countertop installation.

## Construction

- Unit is 930 mm deep to give a larger working surface area.
- All exterior panels in Stainless Steel with Scotch Brite finishing.
- AISI 304 stainless steel worktop, 2mm thick.
- Model has right-angled side edges to allow flush fitting joints between units, eliminating gaps and possible dirt traps.

### APPROVAL:





# Modular Cooking Range Line 900XP 2-Burner Gas Boiling Top, 10 kW

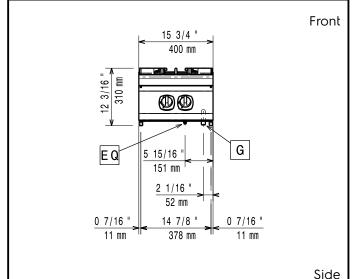
# **Optional Accessories**

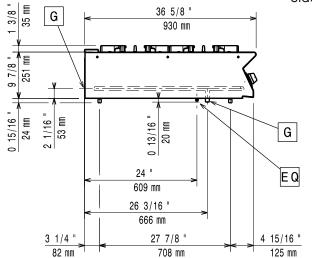
Optional Accessories		
<ul> <li>Junction sealing kit</li> </ul>	PNC 206086	
<ul> <li>Draught diverter, 120 mm diameter</li> </ul>	PNC 206126	
<ul> <li>Matching ring for flue condenser, 120 mm diameter</li> </ul>	PNC 206127	
• Support for bridge type installation, 800mm	PNC 206137	
• Support for bridge type installation, 1000mm	PNC 206138	
• Support for bridge type installation, 1200mm	PNC 206139	
• Support for bridge type installation, 1400mm	PNC 206140	
• Support for bridge type installation, 1600mm	PNC 206141	
• Support for bridge type installation, 400mm	PNC 206154	
Single burner smooth plate for direct cooking - fits frontal burners only	PNC 206171	
Single burner ribbed plate for direct cooking - fits frontal burners only	PNC 206172	
Water column with swivel arm (water column extension not included)	PNC 206289	
• Water column extension for 900 line	PNC 206290	
Stainless steel double grid for 2 burners	PNC 206298	
Chimney upstand, 400mm	PNC 206303	
Back handrail 800 mm	PNC 206308	
Back handrail 1200 mm	PNC 206309	
• Flue condenser for 1/2 module, 120 mm diameter	PNC 206310	
• Wok pan support for open burners (700/900)	PNC 206363	
• Kit town gas nozzles (G150) for 900 gas boiling top	PNC 206384	
<ul> <li>Kit G.25.3 (NI) gas nozzles for 900 top gas cookers</li> </ul>	PNC 206457	
<ul> <li>Side handrail-right/left hand (900XP)</li> </ul>	PNC 216044	
<ul> <li>Frontal handrail, 400mm</li> </ul>	PNC 216046	
<ul> <li>Frontal handrail, 800mm</li> </ul>	PNC 216047	
• Frontal handrail, 1200mm	PNC 216049	
• Frontal handrail, 1600mm	PNC 216050	
<ul> <li>Large handrail - portioning shelf, 400mm</li> </ul>	PNC 216185	
<ul> <li>Large handrail - portioning shelf, 800mm</li> </ul>	PNC 216186	
<ul> <li>2 side covering panels for top appliances</li> </ul>	PNC 216278	
<ul> <li>Universal frying pan with stainless steel handle (diam. 280mm) suitable for induction and all other heating sources</li> </ul>	PNC 653598	
<ul> <li>Pressure regulator for gas units</li> </ul>	PNC 927225	



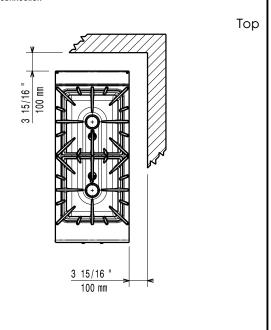


# Modular Cooking Range Line 900XP 2-Burner Gas Boiling Top, 10





Gas connection



## Gas

Gas Power:

391001 (E9GCGD2C0M) ISO 9001; ISO 14001 kW Standard gas delivery: Natural Gas G20 (20mbar) Gas Type Option: LPG;Natural Gas

1/2" Gas Inlet:

## **Key Information:**

ISO 9001; ISO 14001 - kW Front Burners Power:

**Back Burners Power:** 10 - 0 kW

**Back Burners Dimension** mm

Ø 100

Front Burners Dimension -

Ø 100 mm External dimensions, Width: 400 mm External dimensions, Depth: 930 mm External dimensions, Height: 250 mm Net weight: 43 kg Shipping weight: 43 kg Shipping height: 530 mm Shipping width: 480 mm

Shipping depth: 1020 mm Shipping volume: 0.26 m<sup>3</sup> If appliance is set up or next to or against temperature

sensitive furniture or similar, a safety gap of approximately 150 mm should be maintained or some form of heat

insulation fitted.

Certification group: N9CG



Modular Cooking Range Line 900XP 2-Burner Gas Boiling Top, 10 kW